

DOSATRON®






WATER POWERED DOSING TECHNOLOGY


compact











Specifications

Injection range > 2 models

■ COMPACT D 07 RE 125

D 07 RE 5

adjustable injection

0.15 - 1.25 % 0.8 - 5.5 % [1:666 - 1:80] [1:128-1:18]

Water flow range*

5 - 700 l/h [2.8 Fl oz/min - 3 US GPM]

Operating pressure

0.3 - 6 bar [4.3 - 85 PSI]

Concentrated additive injection

■ D 07 RE 125 ■ D 07 RE 5

0.0075 - 8.75 [0.0042 - 4.93]

US FI oz/min

0.04 - 38.5

[0.0225 - 21.8] US FI oz/min

*For operating unit with other fluids than water, please contact us.

A unique technology associating all dosing functions

Dosing Technique

Non-electric proportional

Energy Source

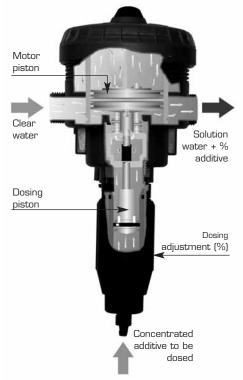
Water flow and pressure

Package contents

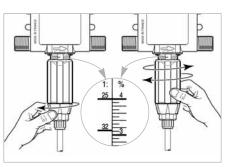
- 1 Compact Dosatron
- 1 wall bracket
- 1 transparent suction tube 175 cm long [69"], ø 6 x 9 mm [1/4"id x 3/8" od]
- 1 owner's manual

Operating principle

Installed directly in the water supply line, the Dosatron operates by using the flow of water as the power source. The water activates the Dosatron, which takes up the required percentage of concentrate directly from the container and injects it into the water. Inside the Dosatron, the concentrate is mixed with the water, and the water pressure forces the solution downstream. The dose of concentrate will be directly proportional to the volume of water entering the Dosatron, regardless of variations in flow or pressure, which may occur in the main line.



Adjusting the injection rate

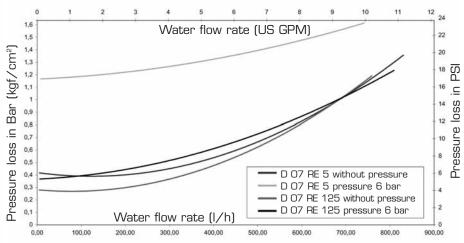


Specifications

| General | |
|---|--|
| - Maximum operating water tempera | ature 40°C [104°F] |
| - Minimum operating water tempera | ture 5°C [41°F] |
| - Dosing rate | i.e. Adjustment at 1% = 1 : 100 = 1 V concentrate into 100 V water |
| - Average dosing accuracy | +/- 5% (Charts on demand) |
| - Repeatability | +/- 3% (API Standard) |
| - Pressure loss | 0.3 – 1.4 bar [4.35 – 23.3 PSI] |
| Other integrated functions | |
| - By-pass | yes |
| - Inlet/outlet connections | 3/4" M : BSP-NPT ø 20 x 27 mm |
| - Built-in airbleeder | yes |
| Motor | |
| - Motor | hydraulic piston |
| - Hydraulic motor capacity | 0.225 [0.060 US Gallons] (1 cycle) |
| Dosing | |
| - Injection | internal |
| - | simple effect, injection on the upstream |
| - Injection check valve | spring-loaded cone |
| Suction | |
| - Self-priming | ves |
| - Maximum viscosity of concentrate | 400 cSt at 20°C [68°F] |
| - Max. vertical or horizontal suction of the concentrate 4 m [13ft] | |
| The Action of the Earliest Cacade to the Control and Control and Cacade to the Cacade | |

Pressure loss curves

Strainer



Standard material

Housing: polypropylene, EPDM

Motor piston: polypropylene, peek,
stainless steel, teflon, EPDM HT

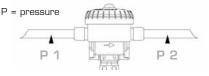
Injection area: polypropylene, polyethylene, hastelloy (check valve spring)

Injection hose: PVC

Note: the Dosatron Compact is equip-

ped with a security valve which will open and let the water flow through in case of inopportune stop of the motor. This security-"bypass" needs a differential pressure of 1.5 bar in order to engage.

yes - foot strainer with weight



P 1 - P 2 ≥ 1.5 bar [21 PSI]

Installation

Refer to local water regulations, prior to installing your Dosatron.

To optimize your Dosatron, we advise to:

- Install a filter (300 mesh 60 microns) upstream, depending on your water quality.
- Change the dosing seals at least once a year, depending on its use.
- Install the Dosatron Compact taking into consideration the direction of the water flow (arrow on the pump body), otherwise the security valve might move and damage the dosing unit.
- Rinse as often as possible with clear water.
- Turn off the water supply and allow the pressure to drop to zero before adjusting the injection rate.
- Install necessary protections for excess flow, excess pressure and water hammer (anti-hammer flow/pressure and anti-siphon device).
- Install a flow reducer upstream of the dosing unit, as the flow from a water supply is in general higher than 700 l/h.

For all further installation advice, please contact us.

These options allow adapting your Dosatron to your needs. Contact our technical service to help determine what option you may need.

Available options

■ : option ● : standard ★ : not available for this model

Optimized compatibility

- AF: Recommended seals for alkaline concentrate
- VF: Recommended seals for acid concentrate
- Injection hose: Special material hose and foot strainer available

Optimized installation

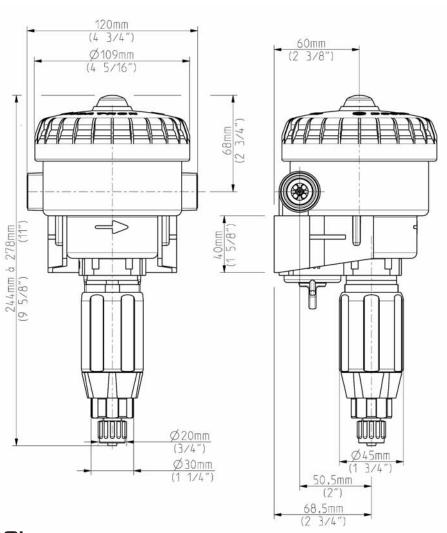
■ BP : integrated by-pass



■ Other: please contact us

Each Dosatron unit is factory tested.

Dimensions



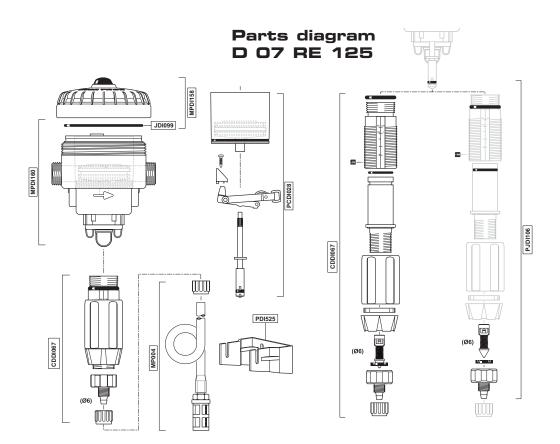
Size

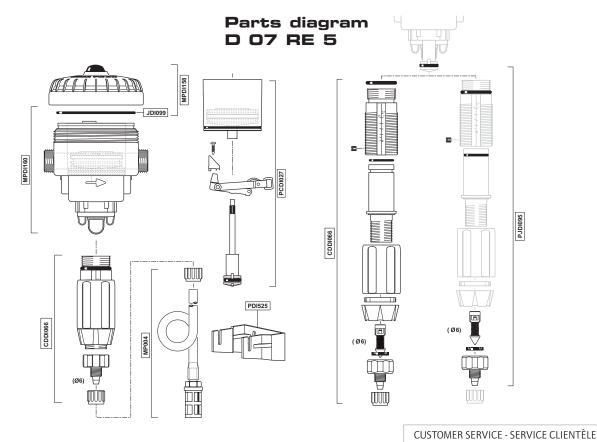
Package size

16 x **33** x **18.5** cm (6 5/16" x 13" x 7 1/4"))

Package weight

1 kg [2.2 us lbs]





DOSATRON INTERNATIONAL S.A.S.

Rue Pascal - B.P. 6 - 33370 TRESSES (BORDEAUX) - FRANCE
Tel. 33 (0)5 57 97 11 11 - Fax. 33 (0)5 57 97 11 29 / 33 (0)5 57 97 10 85
e.mail : info@dosatron.com - http://www.dosatron.com

This document does not form a contractual engagement on the part of Dosatron International and is for information only. Dosatron International reserves the right to alter product specification or appearance without prior notice. © DOSATRON INTERNATIONAL S.A.S. 2004

FT/COMPACT-GB/09/08